



# **Digital Transformation**

Digital transformation is an essential option for companies to take a leap forward in future industries. MAKERBOX is growing by thinking and solving problems together with partners heading into the 4th industrial era.

MAKERBOX's verified technology obtained through continuous research and development is used in various industrial fields such as testing, manufacturing, production, and inspection that require the introduction of automation.



### Various Industry Area

MAKERBOX's unique technologies, including testing and measurement, motion control, and simulation, are used in a variety of industries.



### **Continuous R&D**

Through the company-affiliated research institute, we are constantly researching and developing technologies that can respond to future industries.



### Verified Technology

We propose solutions with verified technology, including certification as a venture company, software specialist, and holding related patents and copyrights.



Certificate of Trademark




Certificate of Patent



	-		
	벤	ス	기업확인서
ц	체	명 :	(주)메이커박스
대			이문성
소 확			서울특별시 마포구 월드컵북로 396 603-02호(상암동, 리꿈스퀘어연구개발타워) 기술평가보증기업(기술보증기금)
평	가기	관 :	기술보증기금
유	효 기	간 :	2019년05월10일 ~ 2021년05월09일
규정에	의하이	1 벤	처기업임을 확인합니다.
			2019년 05월 10일
			に、「日本」
1<	ю		기술보증기금 이사 환승 중

Venture Business Certificate



Membership of KOITA



Membership of KORAIA

## **Integration Solution**

Digital transformation is an important process that creates the foundation for future business, so it requires an integrated approach that penetrates the entire industry, rather than just a one-time project.

MAKERBOX opens the way to the next step by providing integrated solutions for a variety of purposes, from project planning to after-sales management to new projects and remodeling, improvement, and maintenance/repair of existing processes.



### **Project Planning**

Pre-verifying the project through in-depth analysis and suggest the optimal process.



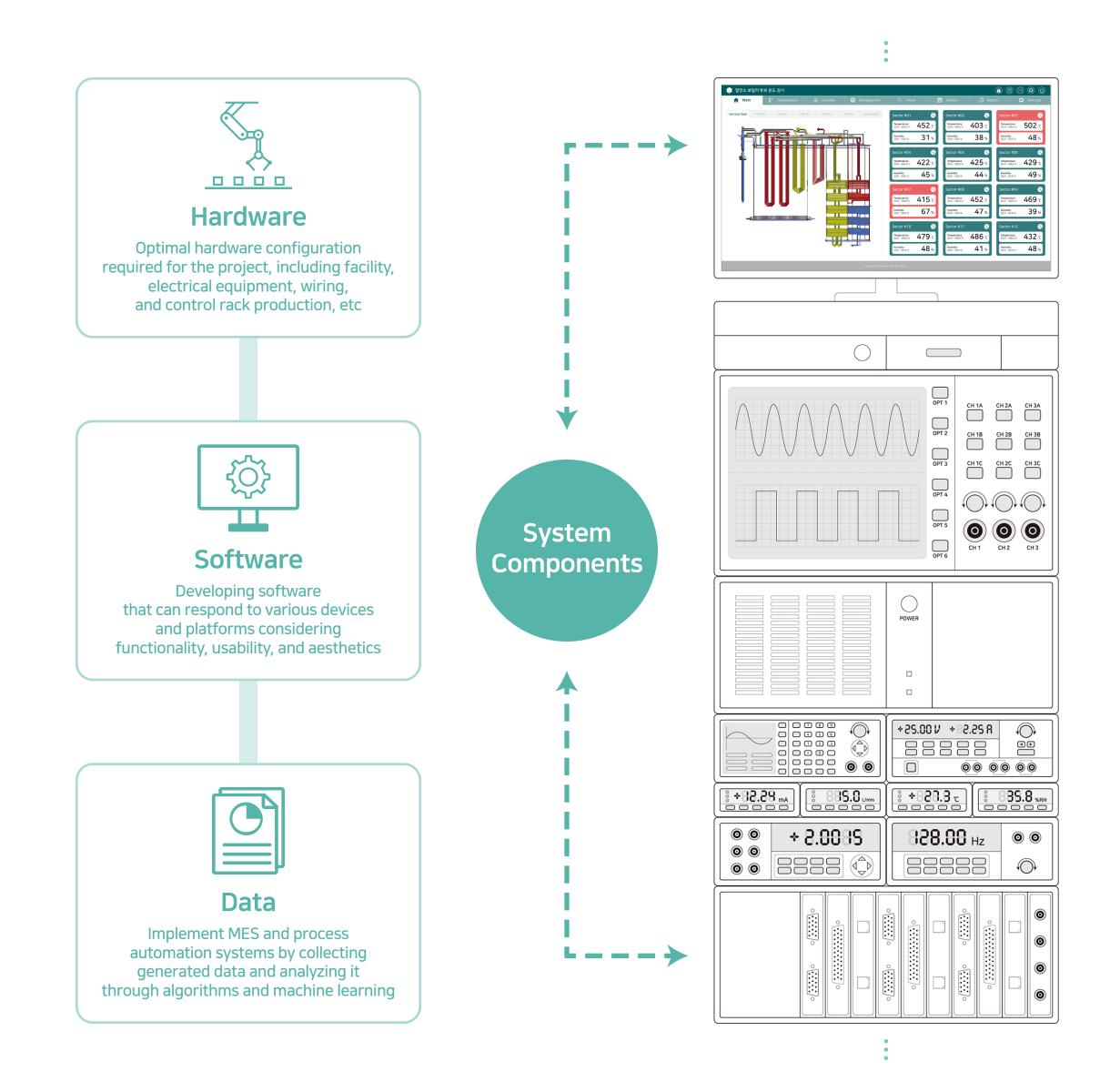
## **Solution Build**

Building integrated solutions based on our proprietary technologies in hardware, software, and data.



### Follow-up Management

Providing user manuals, training, and maintenance to ensure smooth use of the solution.



# Our Technology

With the goal of converging numerous technologies that can be applied to industries such as test, measurement, motion control, and simulation, we are constantly presenting and progressing our own research and development tasks, and through this, we are deriving continuous improvement plans not only for new projects but also for completed projects.

The industry continues to evolve without stopping. With us, you can look ahead to the future without worrying about being left behind.

## Test and Measurement

Test and measurement are core technologies that form the basis of all solutions, and various types of projects are being carried out through collaboration with domestic and foreign hardware companies and self-development of system integration operation software.

.....

-

## **Motion** Contro

Through precise control based on various actuator driving technologies such as motors, multi-axis robots, hydraulic and pneumatic, etc., it performs functions suitable for the purpose such as performance, limit testing, and realization of a test environment.

## Simulation

Various variables can be predicted and applied in advance through precise environmental simulation and real-time technology such as process prediction, facility predictive maintenance, HILS / SILS, and BIM.



## Partners and Clients

Based on our unique technology, we provide optimal solutions to various industries and develop together by sharing the value of win-win cooperation with partners and clients.



## Our Works

- 01 Placement and Transfer of Weight for Photomask Polishing
- 02 Set Screw Automatic Tightening
- 03 Forklift Engine Load Test
- 04 Braking Device ECU Performance Test
- 05 Power Plant Boiler Tube Temperature Monitoring
- 06 Remote Controller Comprehensive Performance Test
- 07 Suction/Diffusion Type Gas Detector Performance Test
- 08 Vehicle Seat Friction Wear Test
- 09 Integrated Monitoring of Multiple Measuring Devices
- 10 Panel Overcoating Process Accumulated Current Monitoring
- 11 Automotive Clutch Performance Test
- 12 Remote Monitoring of Train Point-machine
- 13 EUV Lithography Equipment Component Inspection
- 14 Plasma Signal Inspection and Measurement
- 15 Establishment of ADAS Test Environment
- 16 Performance Test of Hydrogen Recirculation Blower for Hydrogen Vehicles
- 17 Vision Data Collection and Reporting
- 18 Performance Output Test for Each Semiconductor(MOSFET) State

# **Placement and Transfer of Weight** for Photomask Polishing

### Purpose

· Work through self-weight polisher weight placement simulation and transfer for photomask polishing

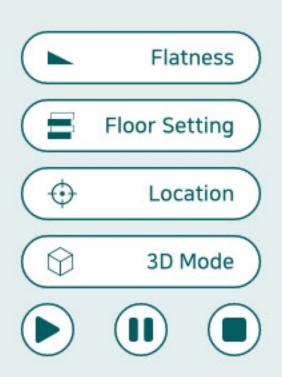
### Main Fuctions

- · Weight movement and placement through robot control
- Position calculation based on vision data
- · Load cell, servo motor measurement and control

- Reduction of placement errors due to introduction of simulation
- Reduce human error
- Increased production efficiency



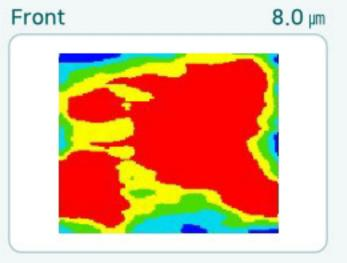
### **Flatness Revision**

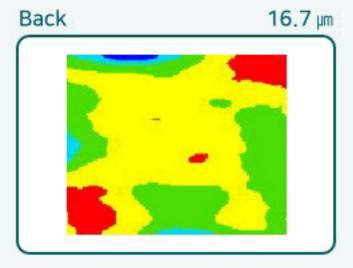


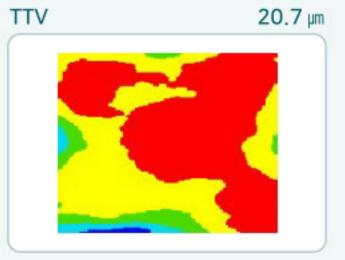


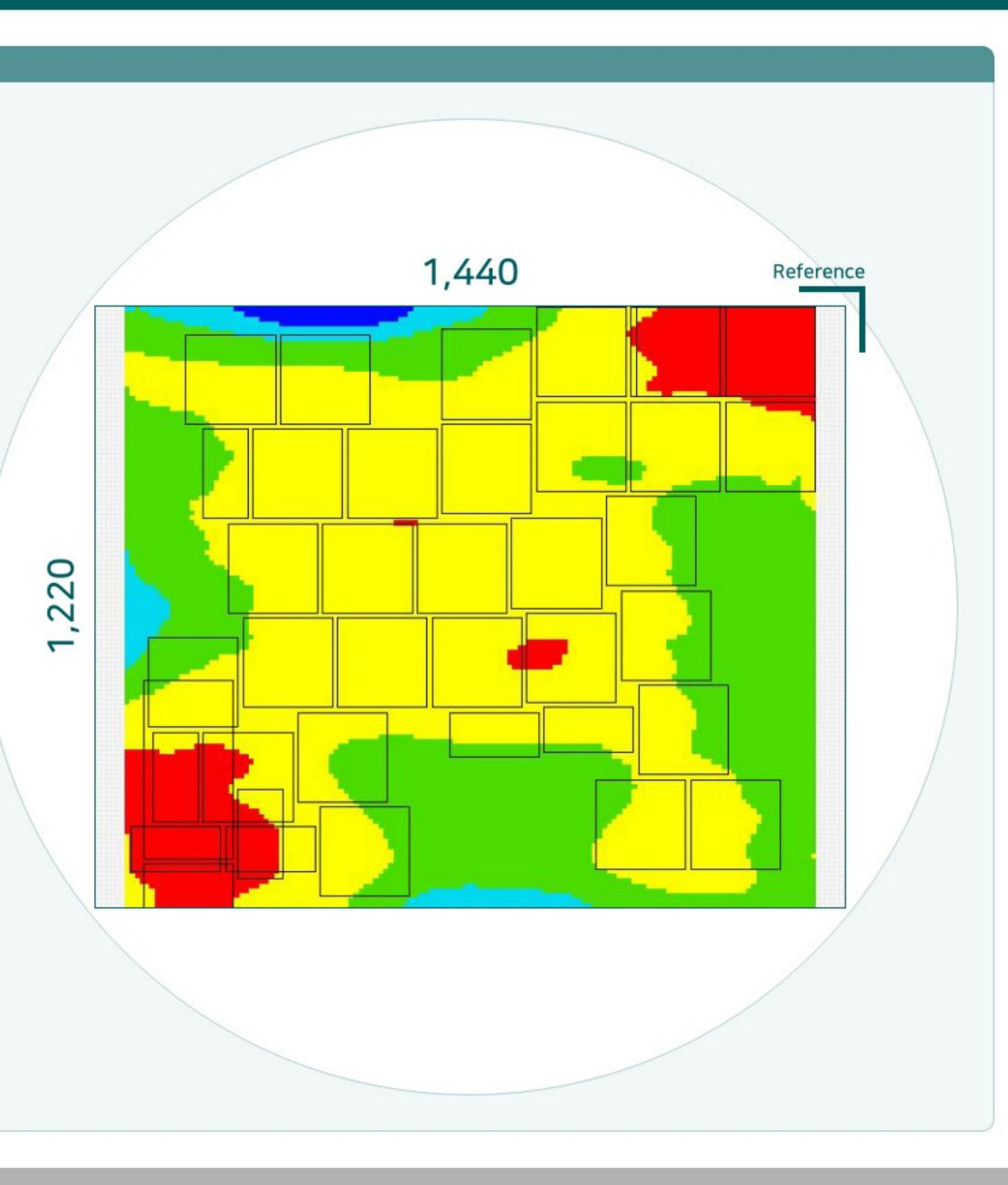
### Flatness Diagram





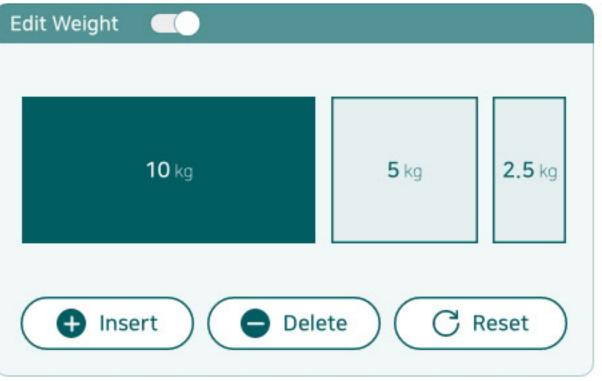






3D View

<image>







 $\bigcirc$ 

# Set Screw Automatic Tightening

Purpose

· Automatic locking of setscrews for vehicle steering and seat parts

### Main Fuctions

- · Servo motor motion control
- · Congestion induction by current/voltage measurement

- · Reduce human error
- Increased production efficiency

## 🔵 세트스크류 자동 체결





# Forklift Engine Load Test

### Purpose

Automation of forklift engine testing

### Main Fuctions

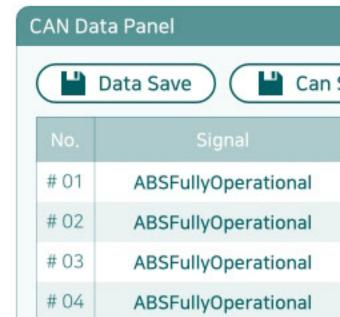
- · Forklift lifting simulation through hydraulic system
- · Scenario-based test automation
- · CAN communication

- Increased accuracy due to unmanned testing
- Reduce test cost/time
- · Easy to add follow-up performance tests through modularization

## 지게차 엔진 부하 시험

M

Input D	nput Data Sheet											
	Dpen Save C C Clear Play											
Time				Analog	g Input	3			١	/oltage	Outpu	it
Time	# 00	# 01	# 02	# 03	# 04	# 05	# 06	# 07	# 00	# 01	# 02	# 03
0	0.5	0.2	0.2	0.7	0.5	0.1	0.2	0.3	0.9	0.8	1.1	0.9
1	0.4	0.1	0.2	0.5	0.5	0.5	0.7	0.3	1.1	0.8	1.1	1.1
2	0.1	0.7	0.7	0.1	0.5	0.7	0.3	0.3	1.1	0.9	0.8	0.9
3	0.7	0.2	0.7	0.2	0.7	0.1	0.7	0.7	0.9	0.8	0.9	# 03
4	0.1	0.7	0.3	0.7	0.3	0.7	0.7	0.1	0.9	0.9	0.8	# 03
										1		



# 05

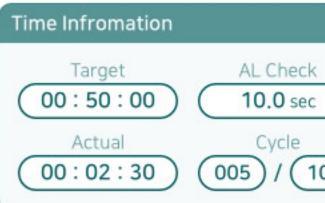
#06

#07

ABSFullyOperational

ABSFullyOperational

ABSFullyOperational





### AO\_Voltage (Ch\_08 ~ Ch\_15) Voltage (V) # 00 • # 04 **0** # 01 **0** # 05 🔴 # 02 🛛 🔴 # 06 ●#03 ●#07 -10 862 748 0.0 0.0 0.0 0.0 0.0 0.0 0.0 0.0 а 0.0 0.0 0.0 0.0 0.0 0.0 0.0 b 0.0 0.0 0.0 0.0 c1 0.0 0.0 0.0 0.0 0.0 0.0 0.0 0.0 0.0 c2 0.0 0.0 0.0 0.0

31 / Aug. / 2025 | PM 03:31:55



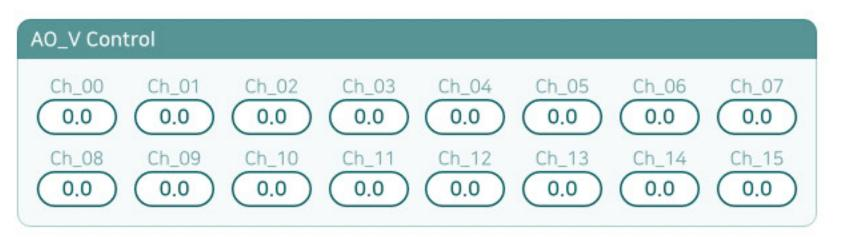
Save 📔 Save All 🖉 Send				
Data	No.	Signal	Data	
0.0	# 08	ABSFullyOperational	0.0	
0.0	# 09	ABSFullyOperational	0.0	
0.0	# 10	ABSFullyOperational	0.0	
0.0	# 11	ABSFullyOperational	0.0	
0.0	# 12	ABSFullyOperational	0.0	
0.0	# 13	ABSFullyOperational	0.0	
0.0	# 14	ABSFullyOperational	0.0	

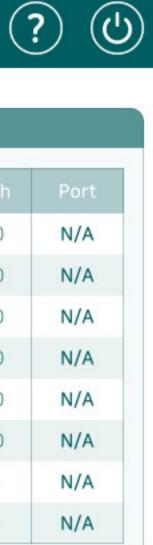
	DO_Switch	
	Ch_00	Ch_01
00	Ch_02	Ch_03

No.	Low	High	Port
#01	-5.0	20.0	N/A
# 02	-5.0	20.0	N/A
# 03	-5.0	20.0	N/A
# 04	-5.0	20.0	N/A
# 05		5.0	N/A
# 06	-	5.0	N/A
# 07	-5.0	-	N/A
# 08	-5.0	-	N/A

Alarm Config (I)

No.	Low	High
# 01	-5.0	5.0
# 02	-5.0	5.0
# 03	-5.0	5.0
# 04	-5.0	5.0
# 05	-	5.0
# 06	-	5.0
# 07	-5.0	1.70
# 08	-5.0	-





# Braking Device ECU Performance Test

Purpose

· ECU performance testing through HILS (Hardware In the Loop Simulation)

### Main Fuctions

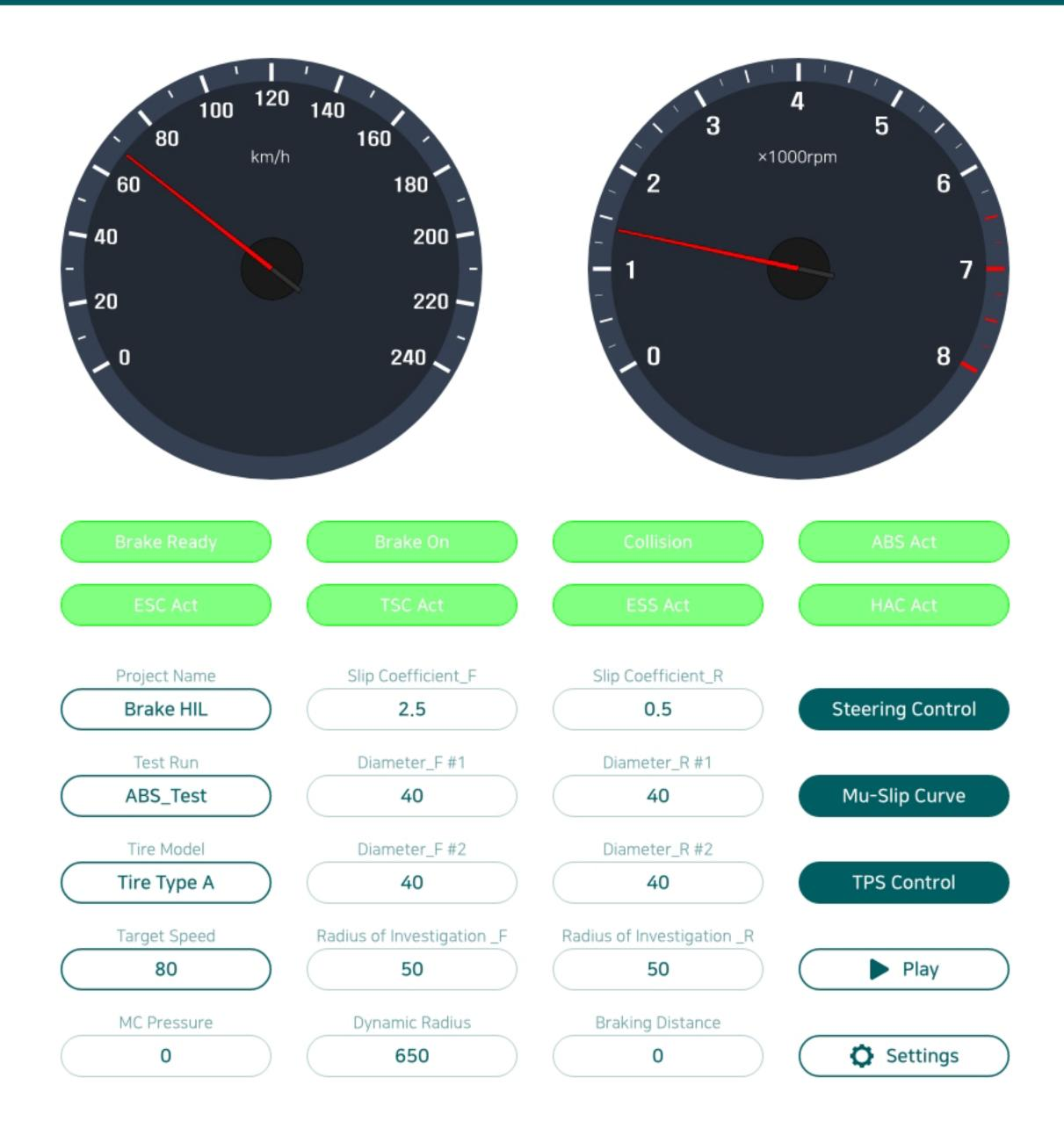
- · Real-Time (RT) platform simulation
- · ECU functional verification and limit testing
- · CAN communication

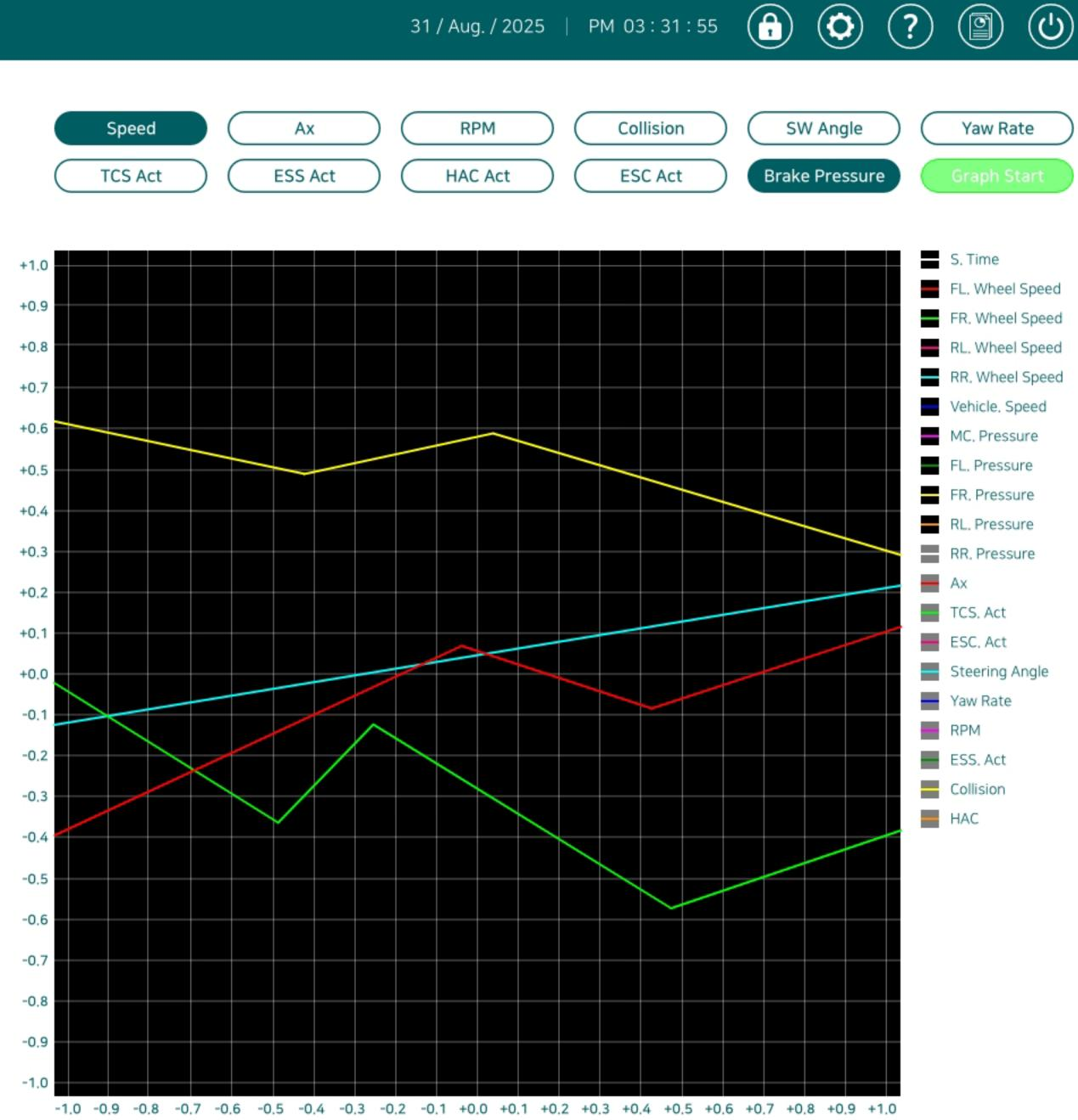
### Expected Effects

- · Contribute to improving product quality by analyzing large amounts of data through repeated testing
- · Enables future integration testing with various DUT, including simulation of virtual braking functions

gh repeated testing braking functions

## 😡 제동 장치 ECU 성능 시험





Wheel Speed
Wheel Speed
Wheel Speed
. Wheel Speed

# **Power Plant Boiler Tube Temperature Monitoring**

Purpose

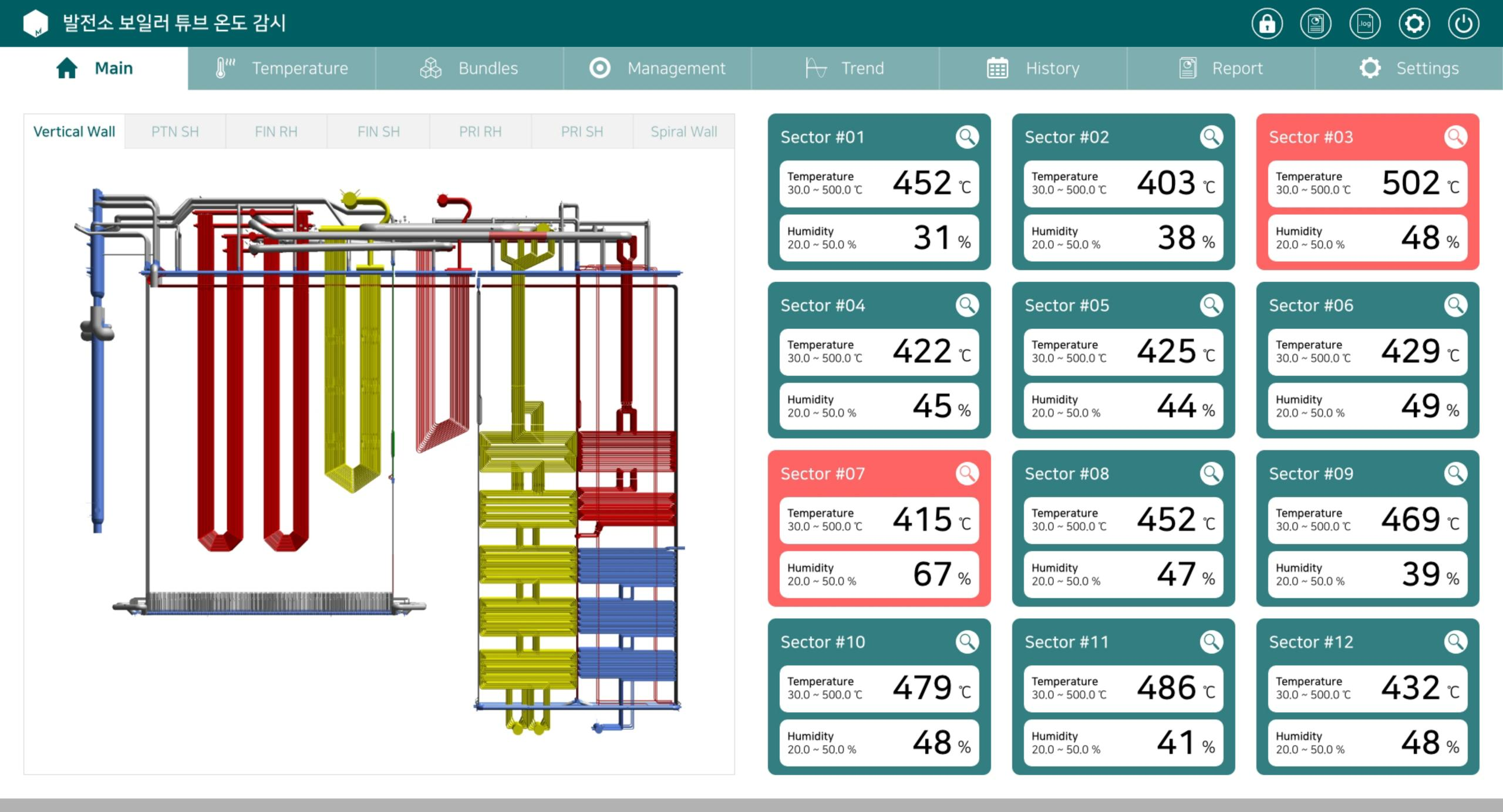
· Monitoring the temperature of boiler tubes in operation within the power plant

### Main Fuctions

- Monitoring current temperature by point
- · Alarm after determining abnormal temperature

### Expected Effects

· Prevention of accidents such as explosions through real-time abnormality monitoring



## **Remote Controller Comprehensive Performance Test**

### Purpose

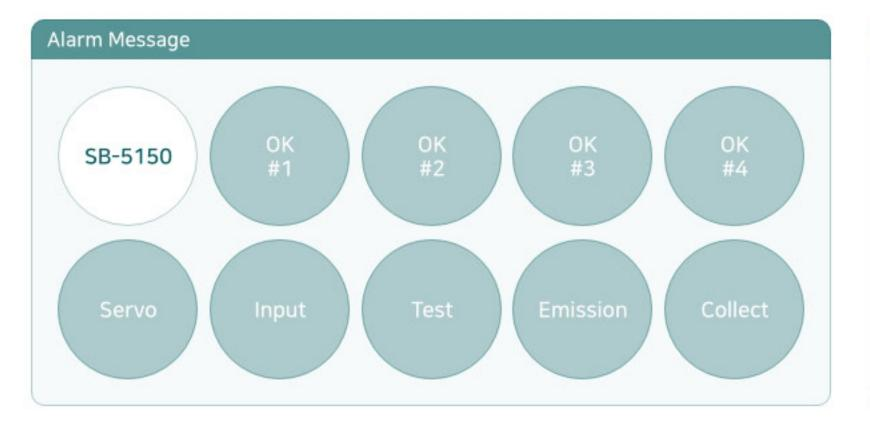
· Comprehensive performance inspection including power, IR, Bluetooth, etc.

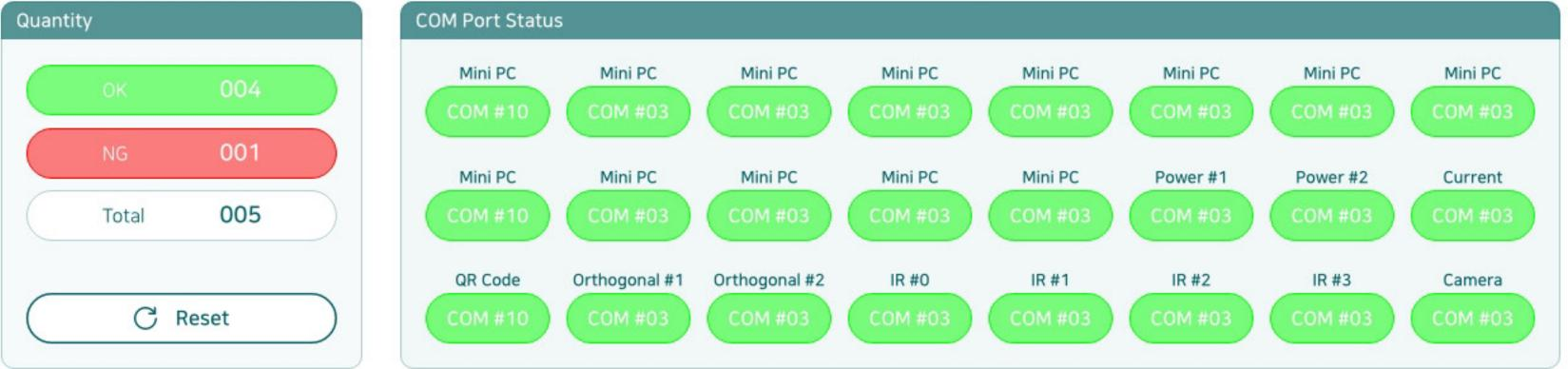
### Main Fuctions

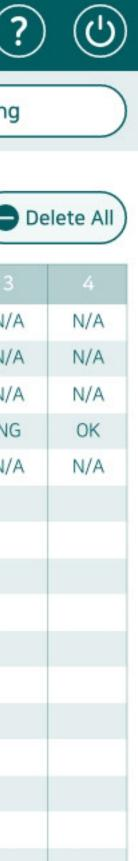
- Inspection performed on jigs with targets in random order/specification
- · Respond to diversification of communication/power methods through one-time teaching
- Web monitoring of entire process possible by combining MES

- Increased production efficiency
- Reduce testing cost and time

i (	비모트 컨트롤러 종합 성	능 검사				31 / Aug. / 202	5   PM 03:31:55	log	٥	?
	🛠 Manual Mode	Mode	el Register	nergency Stop	Reset	C P	osition Reset	ക	Port Set	ting
Mode	el Search		Open	Save Start Emission	K Manual	▲ Up	▼ Down ● Insert		elete	•
No.	Test ID	Name	Contents	Data	Min	Max	Ref.	1	2	3
1	M06138770	S35	Button	#07881524	0	1	822	N/A	N/A	N/A
2	M06138771	S35	Button	#07881525	0	1	-	N/A	N/A	N/A
3	M06138772	S35	IR	#07881526	0	20		N/A	N/A	N/A
4	M06138773	S35	Button	#07881527	0	1	Counting Error #002	OK	NG	NG
5	M06138774	L005	Bluetooth	#07881528	0	20	-	N/A	N/A	N/A







# Suction/Diffusion Type **Gas Detector Performance Test**

### Purpose

· Calibration and performance testing of gas detectors and major components

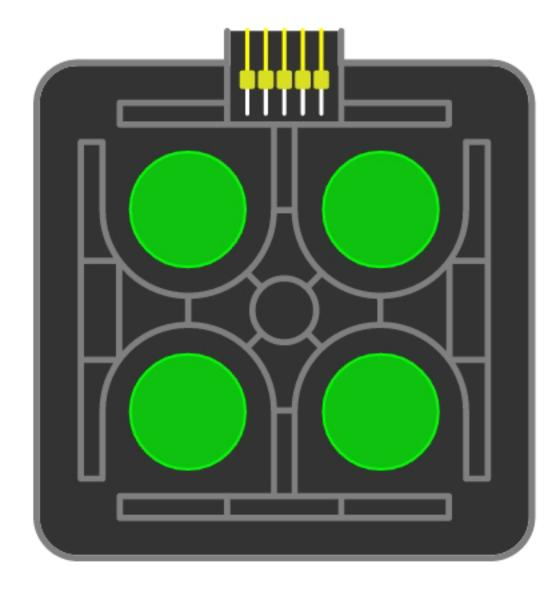
### Main Fuctions

- · Control of actuators such as solvent valves and relays in the inspection machine
- Ensure flexibility in editing calibration values and measurement program sequence
- · Monitoring before/during/after the process through UDP communication
- · Gas supply control automation equipment set

- Increased production efficiency
- Reduce testing cost and time
- Increased EOL performance inspection efficiency



## 흡입/확산형 가스 검출기 성능 시험



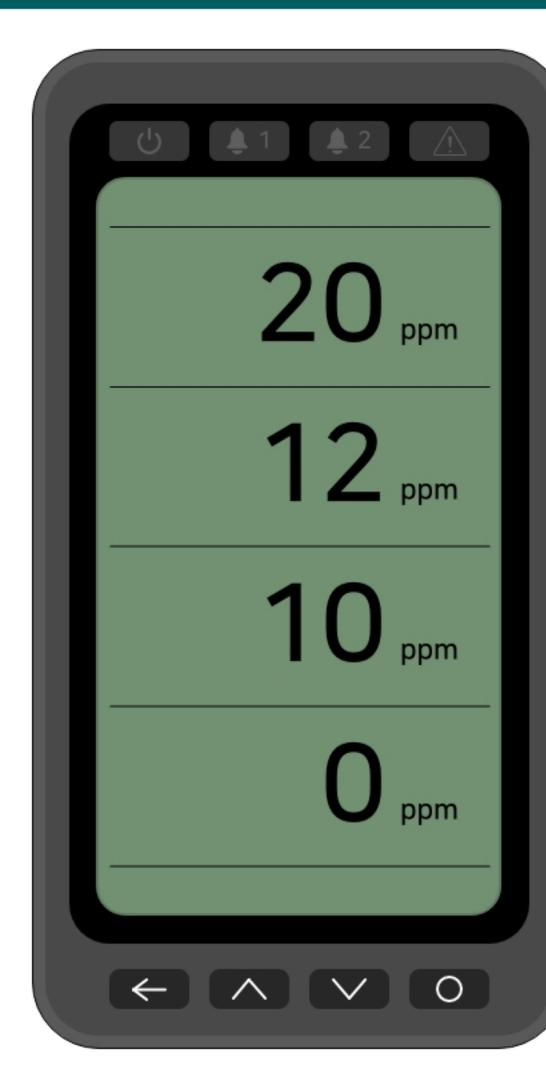
### NG List

Process	Specification	Result
#01	Ref. 3574	PASS
#02	N/A	PASS
#03	Ref. 4885	PASS
#04	Ref. 4885	PASS
#05	Ref. 3574	PASS

### Test Information

User	Adrian Miller	
Gas	СО	
Output	mA	
UMS Ver.	0.5.0	

Time & Solenoid			
Process 00:02/00:11			
Total	00:40		
Solenoid	SPAN		
Solenoiu	ZERO		



## MFC Flow

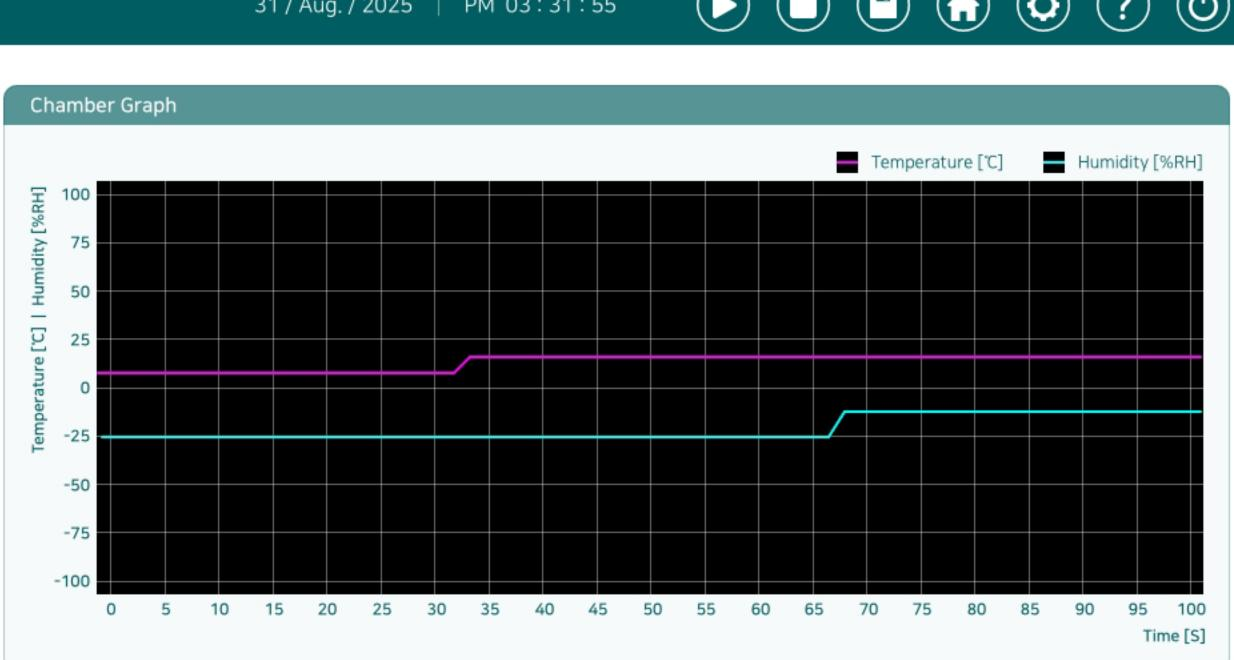
	400.0 cc/min		
	401.2 cc/min		
#3	399.1 cc/min		
#4	0.0 cc/min		

### **Consumption Current**

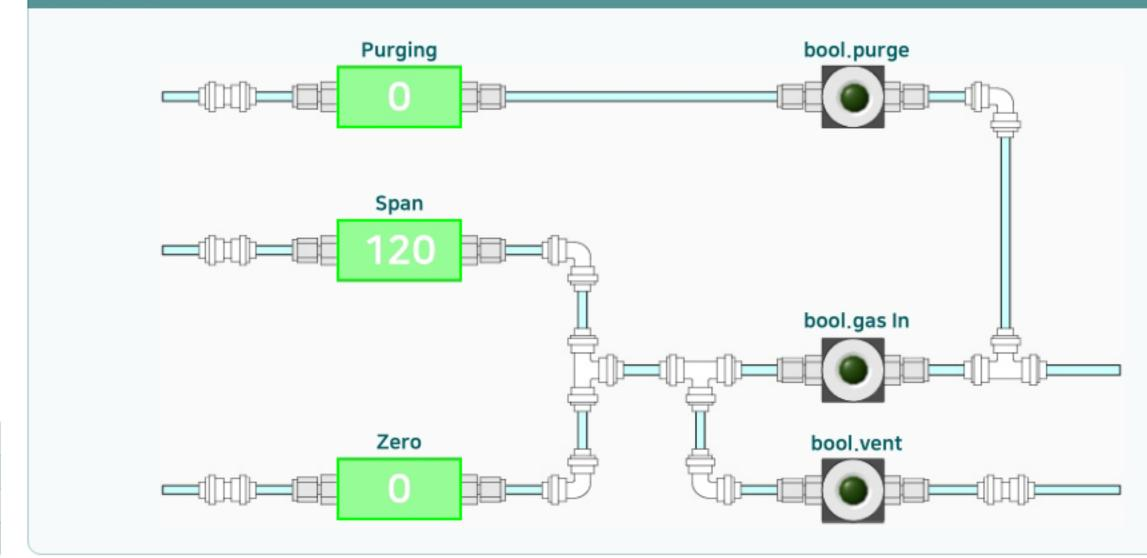
	<b>15.1</b> m/
#2	15.2 m/
#3	<b>15.0</b> m/
#4	<b>0</b> mA

31 / Aug. / 2025 | PM 03 : 31 : 55





Flow Status



# **Vehicle Seat Friction Wear Test**

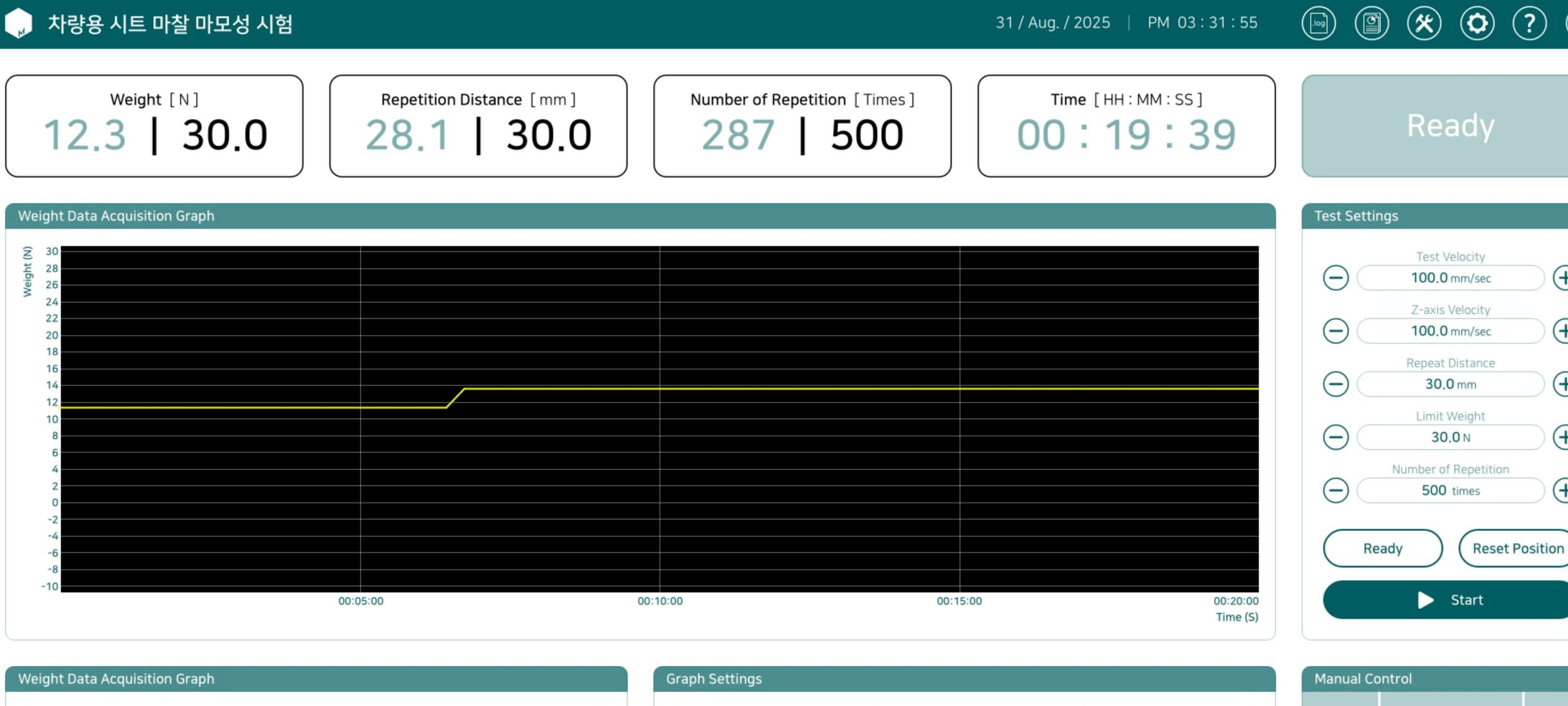
Purpose

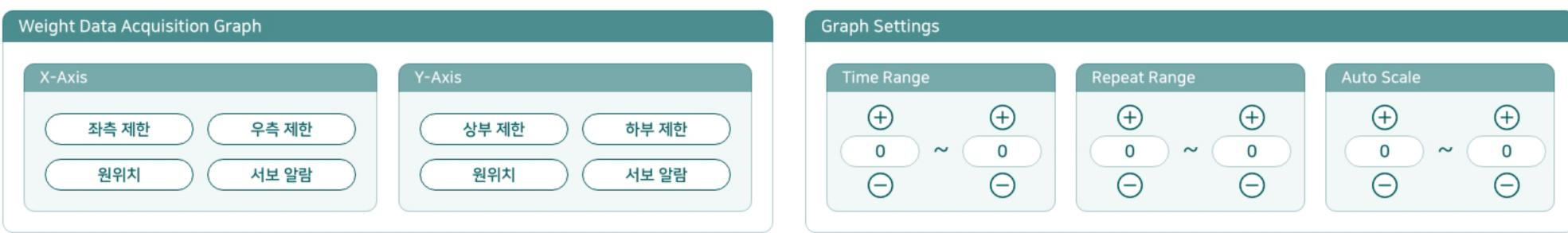
· Wearability limit test through repeated friction motion for each vehicle seat material

### Main Fuctions

- Servo motor motion control
- · Z-axis load control through load cell measurement
- Friction test through reciprocating motion

- · Capable of testing various materials in the same environment
- · Easy testing just by entering the number of tests and distance













 $\land$ 

# **Integrated Monitoring** of Multiple Measuring Devices

Purpose

· Simultaneous testing and monitoring of various types of connected measuring devices for testing defense products

### Main Fuctions

- · Provides separate communication methods for each instrument and product
- Simultaneous testing of multiple products

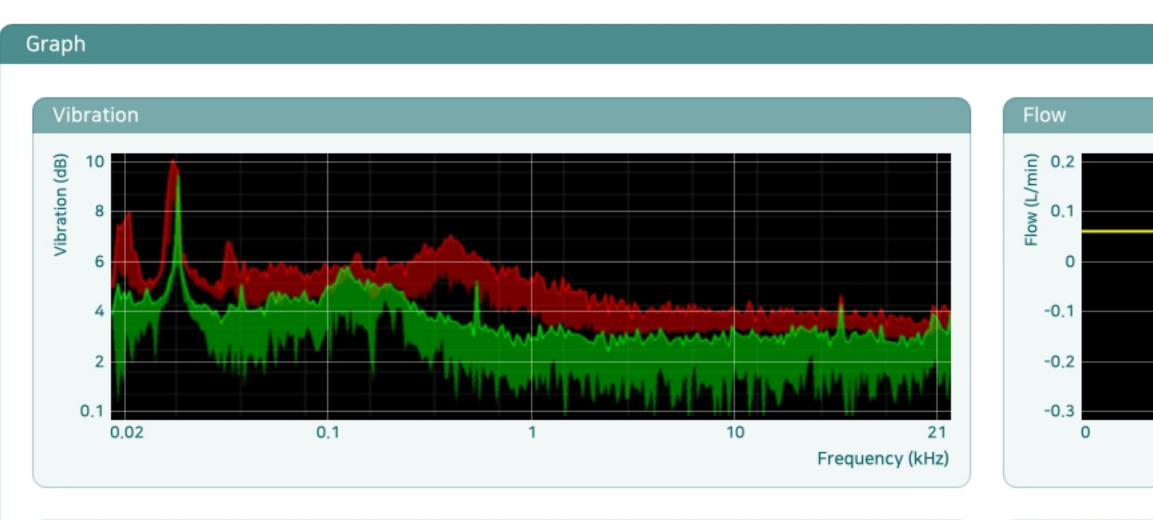
- Report calculation based on standardized reports
- · Increase testing efficiency by enabling multiple measurements with one device





Frequency [kHz] 0.03

## Pressure [hPa] 350.0





디지털 멀티미터 상대압력 측정기 절대압력 측정기

	31 / Aug. / 2025   PM 03 : 31 : 55	
Flow [L/min] 0.05	Voltage [V] <b>18.0</b>	Current [A] <b>0.1</b>
		Time Setting
.2		- 60 min
0		Test Start
.2		Main Voltage Setting
0	1 Time (min)	<b>—</b> 18.0 v
.2		18 v 28 v
.1		Cub Maltara Catting
012		Sub Voltage Setting - 5.0 v
0	1 Time (min)	Signal Generating T
온습도 센서 신호 발생기	전원 공급기 A 전원 공급기 B	유량센서 4140 유량선
( Operating System Task Bar Area )		






0









# **Panel Overcoating Process Accumulated Current Monitoring**

Purpose

· Accumulated current monitoring for uniform coating of display panel film

### Main Fuctions

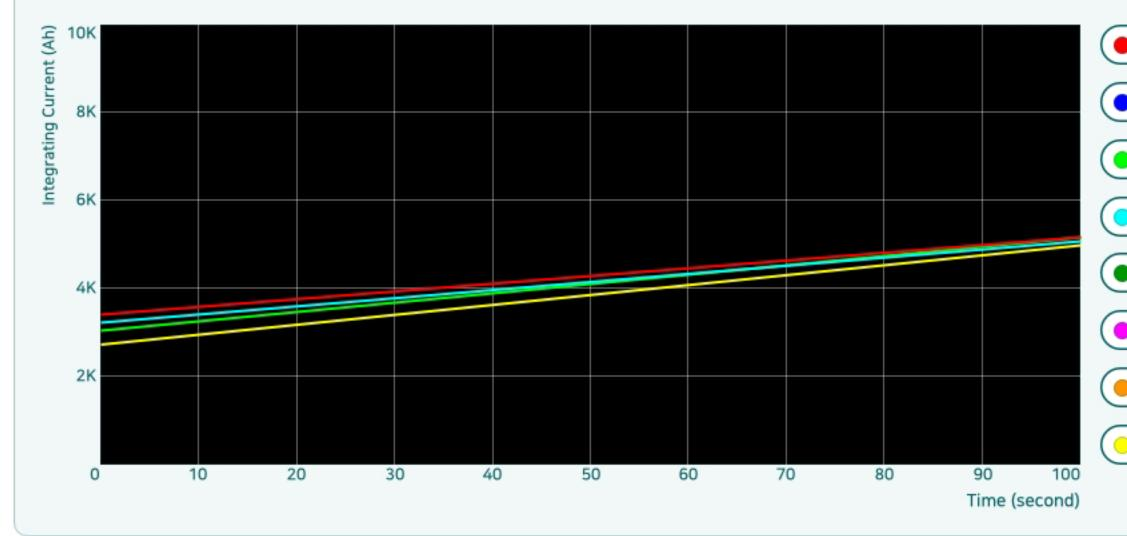
- Measure current and accumulated current values in the product painting factory water tank
- User-defined data range can be set
- Alarm occurs when range is exceeded

- · Prevent accidents by monitoring the status of multiple water tanks in an integrated manner
- · Collect analyzable data and track trends

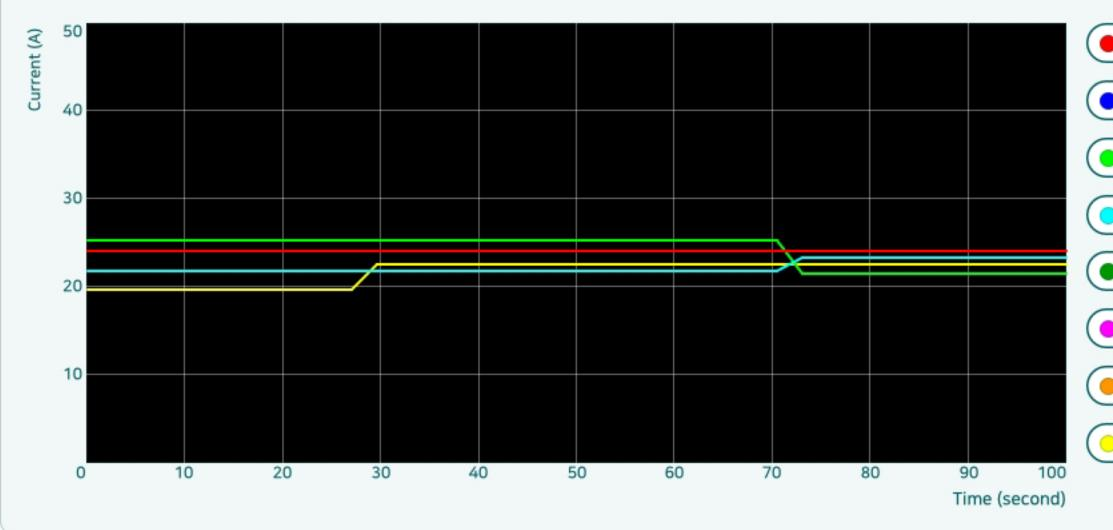
## 🅠 패널 도장 공정 적산 전류 감시

Sector #1	Ċ	Sector #2	
Integrating Current 0.00 ~ 10000.00 Ah	5040.2 Ah	Integrating Current 0.00 ~ 0.00 Ah	<b>00.0</b> Ah
<b>Current</b> 0.00 ~ 50.00 A	<b>21.3</b> A	<b>Current</b> 0.00 ~ 0.00 A	<b>00.0</b> A
Sector #3		Sector #4	Ċ
Integrating Current 0.00 ~ 0.00 Ah	00.0 Ah	Integrating Current 0.00 ~ 10000.00 Ah	5001.1 Ah
<b>Current</b> 0.00 ~ 0.00 A	<b>00.0</b> A	<b>Current</b> 0.00 ~ 50.00 A	<b>20.4</b> A
Sector #5	Ċ	Sector #6	
Sector #5 Integrating Current 0.00 ~ 10000.00 Ah	ن 5012.2 Ah	Sector #6 Integrating Current 0.00 ~ 0.00 Ah	ن 00.0 Ah
Integrating Current		Integrating Current	
Integrating Current 0.00 ~ 10000.00 Ah Current	5012.2 Ah	Integrating Current 0.00 ~ 0.00 Ah Current	<b>00.0</b> Ah
<b>Integrating Current</b> 0.00 ~ 10000.00 Ah <b>Current</b> 0.00 ~ 50.00 A	5012.2 Ah 20.1 A	Integrating Current 0.00 ~ 0.00 Ah Current 0.00 ~ 0.00 A	<b>00.0</b> Ah





### Current Graph





(?)(b)

0

\*

log



## Automotive Clutch Performance Test

Purpose

Performance testing of truck clutch products

### Main Fuctions

Precise pneumatic and motion control

### Expected Effects

· Cost and time reduction through unmanned testing





# 01	ON	# 06	OFF
# 02	ON	# 07	OFF
# 03	ON	# 08	OFF
# 04	OFF	# 09	ON
# 05	ON	# 10	OFF

# 01	OFF	# 06	ON	
# 02	ON	# 07	ON	Alarn
# 03	ON	# 08	OFF	ON
# 04	ON	# 09	ON	
# 05	OFF	# 10	OFF	

( Operating System Task Bar Area )

# Remote Monitoring of Train Point-machine

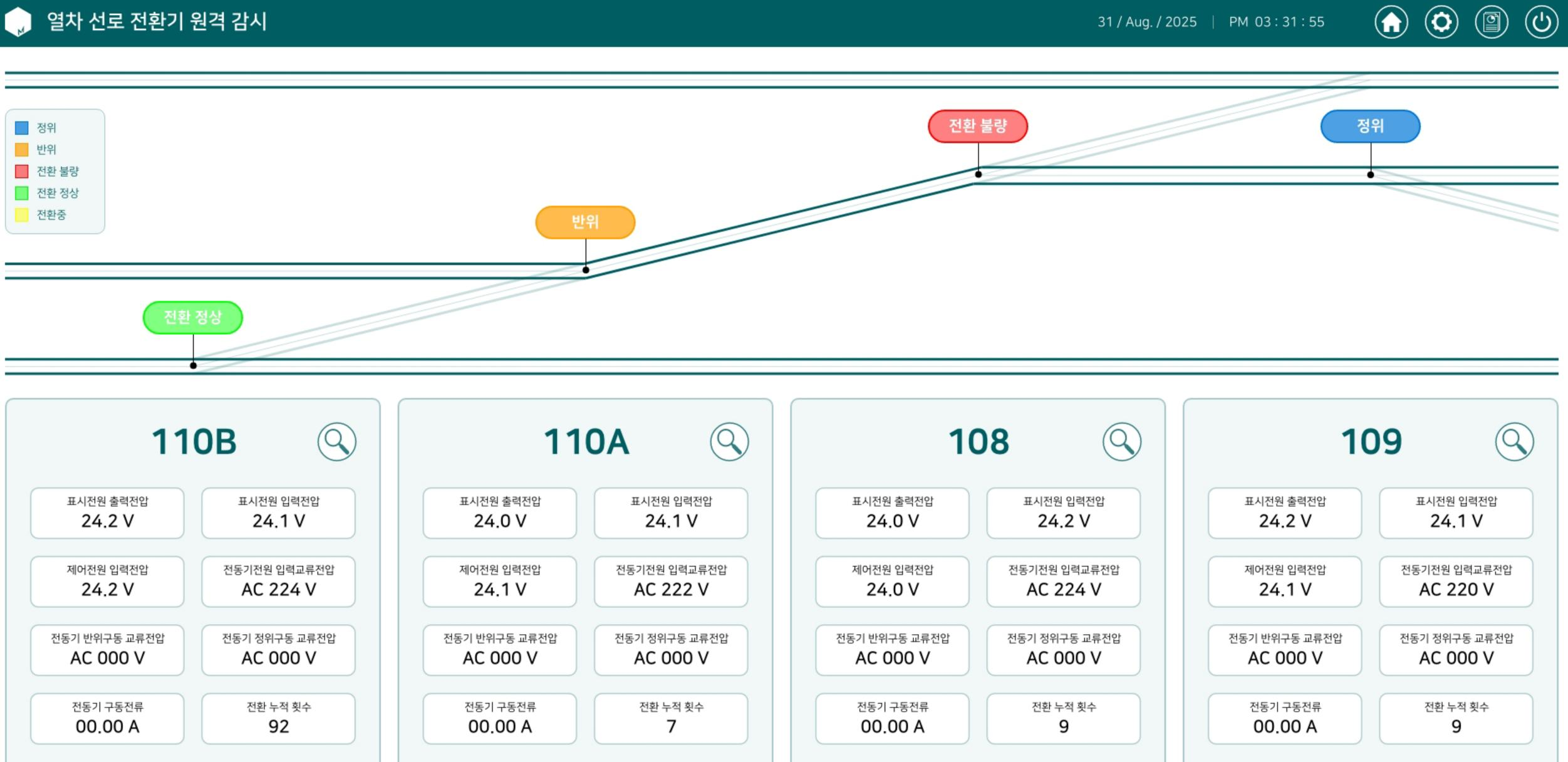
Purpose

· Detection of the function of point-machine for train's track

### Main Fuctions

- · Real-time monitoring of current, voltage, and sensor values of the control unit
- · Defect inspection through algorithm

- · Possible to predict when aging equipment will lose its functionality
- · Safety accident prevention and efficient predictive maintenance





# **EUV Lithography Equipment Component Inspection**

### Purpose

· Check specifications of major components of exposure equipment

### Main Fuctions

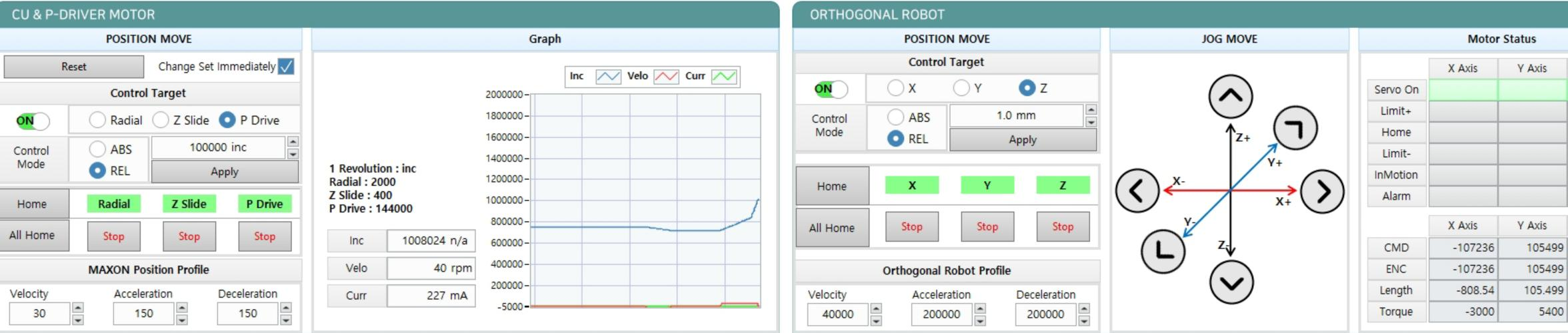
- · Multi-axis motor, robot control
- $\cdot$  Vision data acquisition and defect inspection
- Precise data specification inspection

- Scenario-based precision testing of key components
- · Reduce human error through unmanned automation of precision parts





🧨 SCARA Robot



### Z Axis Stroking MOTOR





### $\odot$ Pneumatic

### Ĭ **Functional Test**



### HEADER MODULE



Z Axis	
Z Axis	
-218926	
-218926	
-218.926	
27300	

-	
Pos	$\sim$
Pos	$\sim$
	· •

# Plasma Signal **Inspection and Measurement**

Purpose

· Plasma signal measurement and performance inspection within the semiconductor process

### Main Fuctions

- Precise measurement and analysis of plasma signals
- Scenario-based test automation

### Expected Effects

· Shorten test time and improve precision by improving old processes





Division	Index	1st	2nd	3rd	4th	5th	6th	7th	8th	9th	10th	11th	12th	Lower Limit	Uppe
Rising Time	⊙ ∘ ⊕	Rising Time	Os	Os	Os	Os	Os	Os	Os	⊙ ∘ ⊕	Θ				
Falling Time	⊙ 0 ⊕	Falling Time	Os	Os	Os	Os	Os	Os	Os	⊙ 0 ⊕	Θ				
Min Value	$\ominus$ 0 $\oplus$	Min Value	0	0	0	0	0	0	0	⊖ ∘ ⊕	Θ				
Max Value	⊙ 0 ⊕	Max Value	0	0	0	0	0	0	0	⊖ 0 ⊕	Θ				
On_Time	$\ominus$ 0 $\oplus$	On_Time	On_Time	On_Time	On_Time	On_Time	Os	Os	Os	Os	Os	Os	Os	⊖ ∘ ⊕	Θ
Off_Time	⊙ 0 ⊕	Off_Time	Off_Time	Off_Time	Off_Time	Off_Time	0	0	0	0	0	0	0	⊖ 0 ⊕	Θ
Duty Rate	$\ominus$ 0 $\oplus$	Duty Rate	0	0	0	0	0	0	0	⊖ ∘ ⊕	Θ				





# Establishment of ADAS Test Environment

### Purpose

• Establishment of vehicle ADAS simulation and performance test environment (HILS/SILS)


### Main Fuctions

- RT platform and software (PXI + Veristand)
- Vehicle driving and performance calculation software (VTD)
- Customizing data collection and testing scenarios


- · Implementation of driving and performance tests and environmental diversification through software
- Reduce costs and time incurred in actual vehicle testing



### Now Driving: Snow\_Road\_Ver1.5



### Driving Panel : Speed (RPM)



Total +1.0 +0.8 +0.6 +0.4 +0.2 0.0 -0.2 -0.4 -0.6 -0.8 -1.0

01

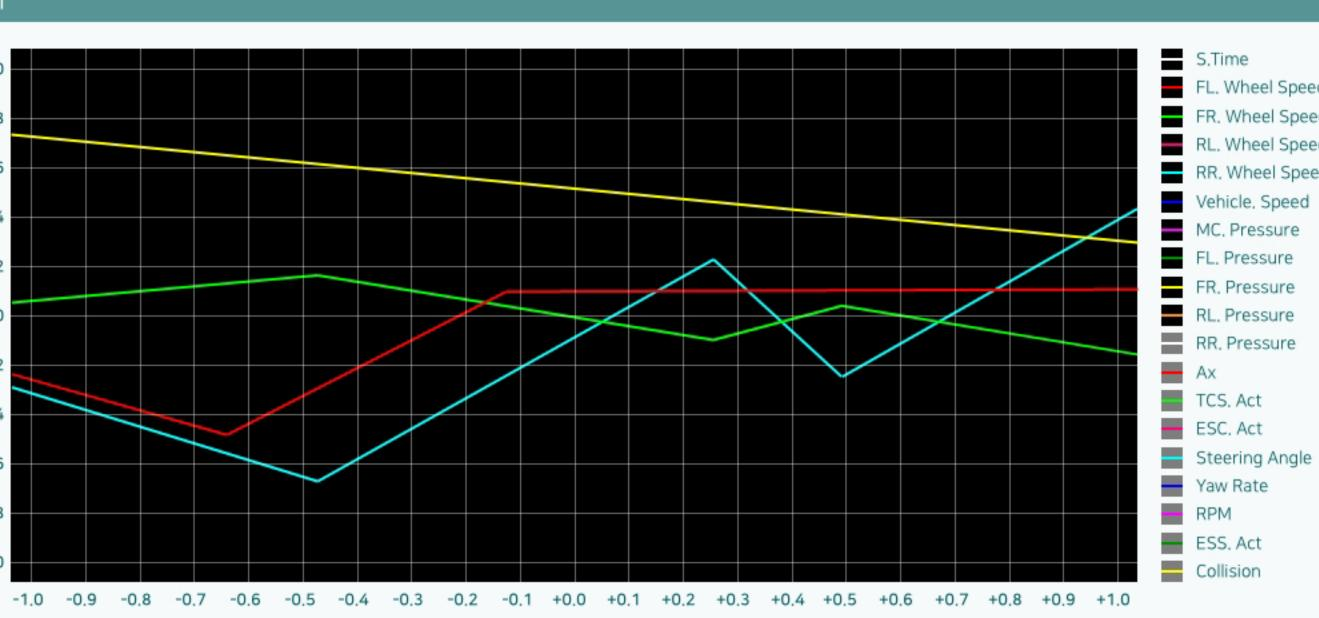
02

03

04

05

06



### Assistant Function Dashboard

Now in Progress	Caution	Turn	Directory
Lane Keeping Assist		0	D:₩User₩Assist₩Module₩lka_01
Lane Departure Warning	•	2	D:₩User₩Assist₩Module₩ldw_01
Lane Following Assist	•	5	D:₩User₩Assist₩Module₩Ifa_05
Forward Collision-Avoidance Assist		0	D:₩User₩Assist₩Module₩fca_01
Autonomous Emergency Braking		0	D:₩User₩Assist₩Module₩aeb_02
Blind Spot Warning		1	D:₩User₩Assist₩Module₩bsw_01



# Performance Test of Hydrogen Recirculation Blower for Hydrogen Vehicles

Purpose

· Compressor blower test for hydrogen supply in hydrogen vehicles

### Main Fuctions

- $\cdot$  CAN communication
- Scenario-based performance inspection

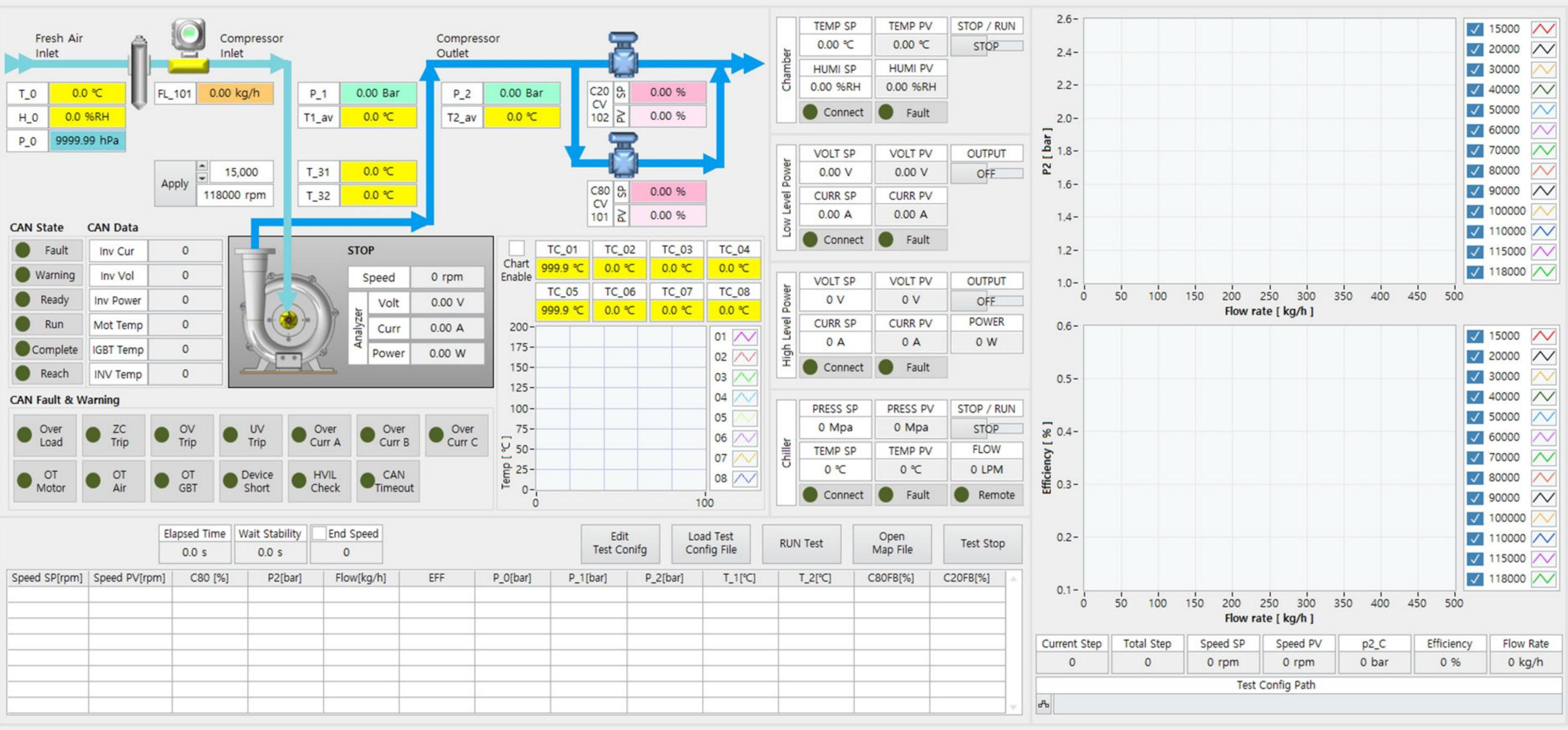
Expected Effects

· Cost and time reduction through unmanned testing



## 수소차용 수소 재순환 송풍기 성능 시험

MAP RUN



		Elapsed Time	Wait Stability	End Speed			Ed			d Test
		0.0 s	0.0 s	0			Test C	onifg	Con	fig File
Speed SP[rpm]	Speed PV[rpn	n] C80 [%]	P2[bar]	Flow[kg/h]	EFF	P_0[bar]	P_1[bar]	P_2[	bar]	T_1
	2	-		5						
						1				



(?)

CELL & ALARM

 $(\bigcirc)$ 



# **Vision Data Collection and Reporting**

Purpose

Monitoring vision data collected from DUT visual inspection

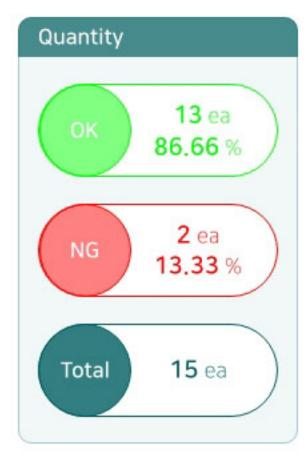
### Main Fuctions

- · Data acquisition through vision and real-time communication
- · Algorithm-based analysis and reports of acquired data

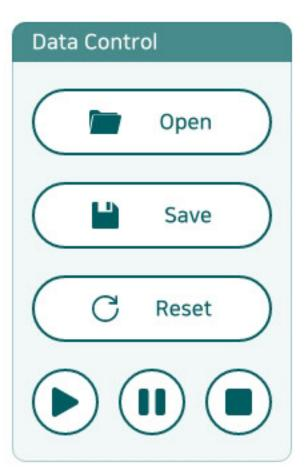
- Easy to derive objective results through quantitative analysis
- · Expected improvement in yield by shortening procedures through real-time inspection

## 🅠 비전 데이터 수집 및 리포트

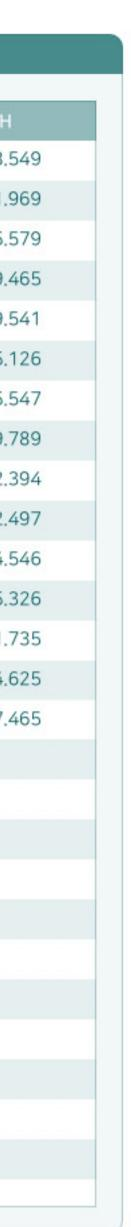
Data Acquisition Table







Data Ac											
No.	Date	Time	Result	A	В	С	D	E	F	G	н
1	2019 - 01 - 12	16:24:21	ок	102.497	649.789	215.547	549.541	941.969	102.497	137.465	548.54
2	2019 - 01 - 12	16:24:20	ОК	215.547	549.541	512.274	548.549	512.274	215.547	548.549	941.96
3	2019 - 01 - 12	16:24:19	ОК	874.546	975.636	649.789	102.497	461.735	137.465	461.735	845.57
4	2019 - 01 - 12	16:24:18	ОК	548.549	102.497	461.735	215.547	894.625	941.969	649.789	169.46
5	2019 - 01 - 12	16:24:17	ОК	845.579	215.547	894.625	941.969	548.549	874.546	215.547	549.54
6	2019 - 01 - 12	16:24:16	NG	549.541	137.465	548.549	845.579	137.465	894.625	169.465	475.12
7	2019 - 01 - 12	16:24:15	ОК	654.326	874.546	549.541	649,789	215.547	845.579	549.541	215.54
8	2019 - 01 - 12	16:24:14	ок	649.789	103.493	155.497	392.394	874.546	169.465	941.969	649.78
9	2019 - 01 - 12	16:24:13	ок	615.312	548.549	137.465	461.735	549.541	392.394	874.546	392.39
10	2019 - 01 - 12	16:24:12	ок	137.465	152.154	579.462	874.546	169.465	461.735	894.625	102.49
11	2019 - 01 - 12	16:24:11	ок	169.465	989.623	941.969	894.625	649.789	472.294	845.579	874.54
12	2019 - 01 - 12	16:24:10	NG	164.567	461.735	874.546	137.465	392.394	495.326	392.394	495.32
13	2019 - 01 - 12	16:24:09	ОК	978.134	941.969	845.579	169.465	495.326	649.789	475.126	461.73
14	2019 - 01 - 12	16:24:08	ок	941.969	894.625	169.465	512.274	475.126	475.126	512.274	894.62
15	2019 - 01 - 12	16:24:07	ОК	461.735	169.465	392.394	475.126	472.294	512.274	495.326	137.46



# Performance Output Test for Each Semiconductor(MOSFET) State

### Purpose

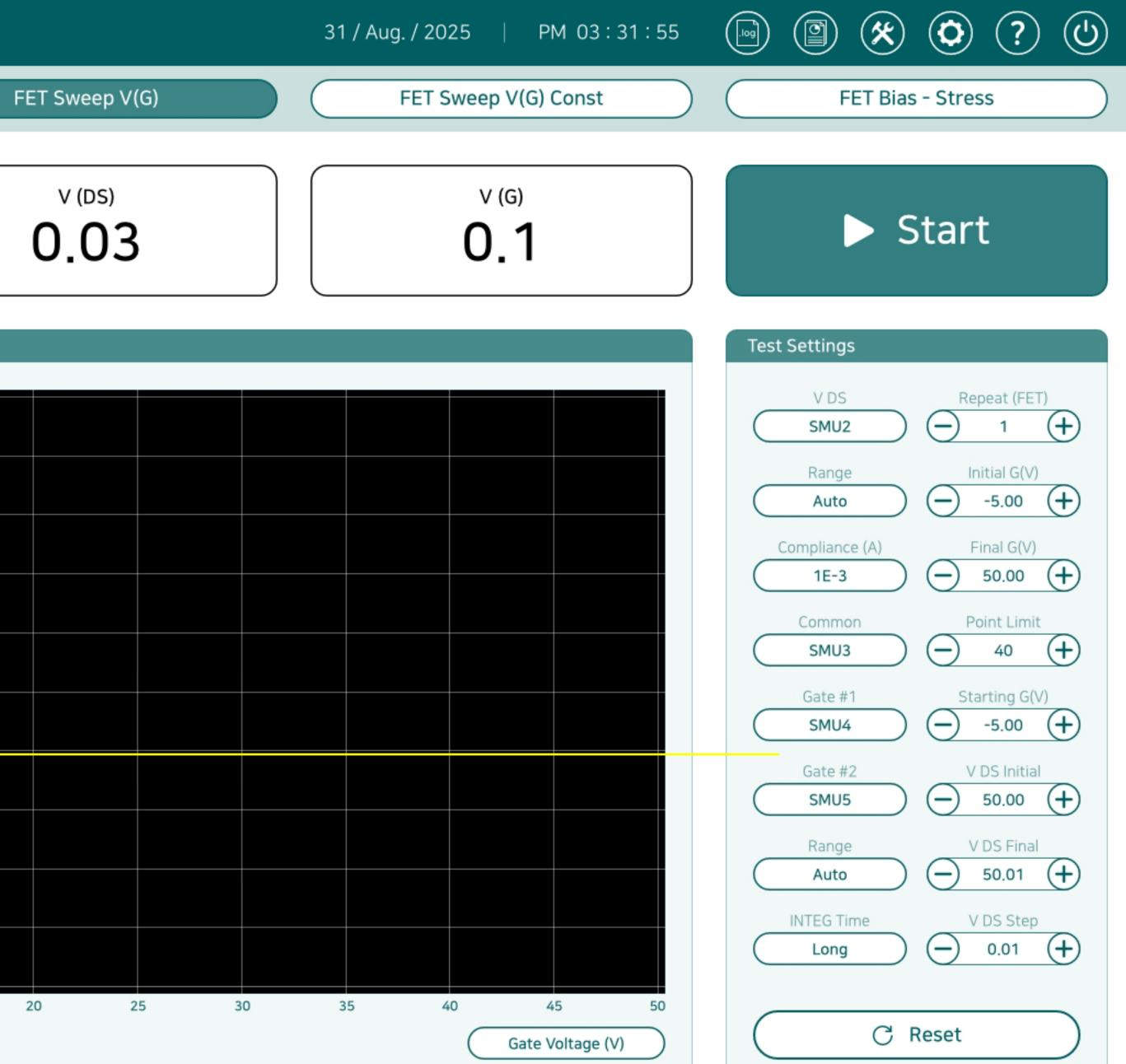
MOSFET research and performance testing

### Main Fuctions

- · Signal simulation through variable generator (Parameter Analyzer) control
- · MOSFET I-V curve notation
- User settings of variable units and ranges

- · Reduction of human error through control of signal simulation devices
- · Comparison report calculation through separation by test sequence

FET Sweep V(DS)



Time (sec) / Cycle 1.0





## MAKERBOX

R&D Tower, 396, World Cup buk-ro, Mapo-gu, Seoul, Republic of Korea

Phone	+82-2-6012-9410	E-mail	moon@makerbo
Fax	+82-2-6000-9411	Web	www.makerbox.k

© MAKERBOX Co., Ltd.

ox.kr